# % of Overhead Cost Share on Operating Expenses at UC Campuses instname=California Polytechnic State University-San Luis Obispo



instname=California State Polytechnic University-Pomona



# % of Overhead Cost Share on Operating Expenses at UC Campuses instname=California State University-Bakersfield





# % of Overhead Cost Share on Operating Expenses at UC Campuses instname=California State University-Chico



instname=California State University-Dominguez Hills



instname=California State University-East Bay

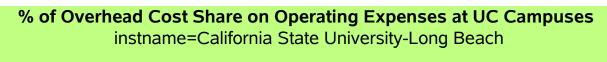


instname=California State University-Fresno



instname=California State University-Fullerton








instname=California State University-Los Angeles







2000 2001 2002 2003 2004 2005 2006 2007 2008 2009 2010 academicyear

0.1

instname=California State University-Sacramento



instname=California State University-San Bernardino





# % of Overhead Cost Share on Operating Expenses at UC Campuses instname=California State University-Stanislaus

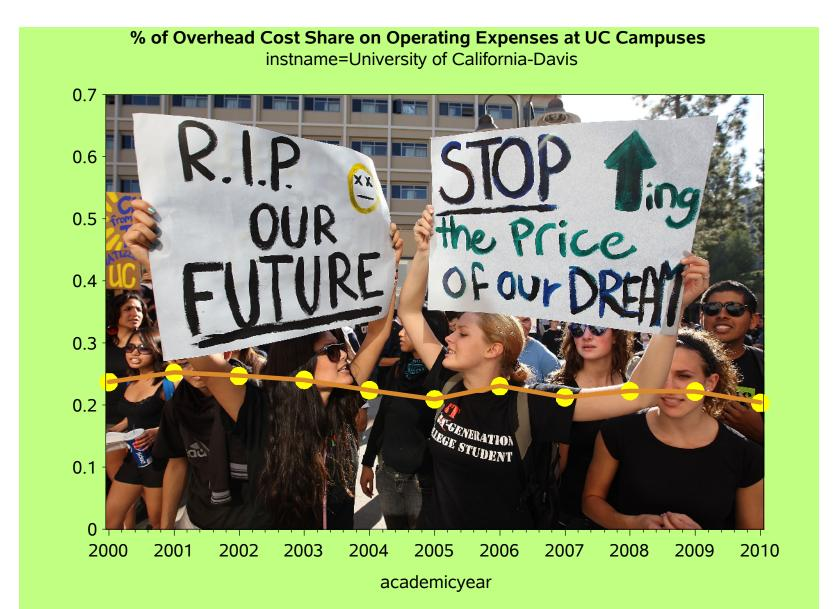
0.7 7 0.6 0.5 0.4 0.3 0.2 0.1 2000 2001 2002 2003 2005 2006 2007 2008 2009 2004 2010

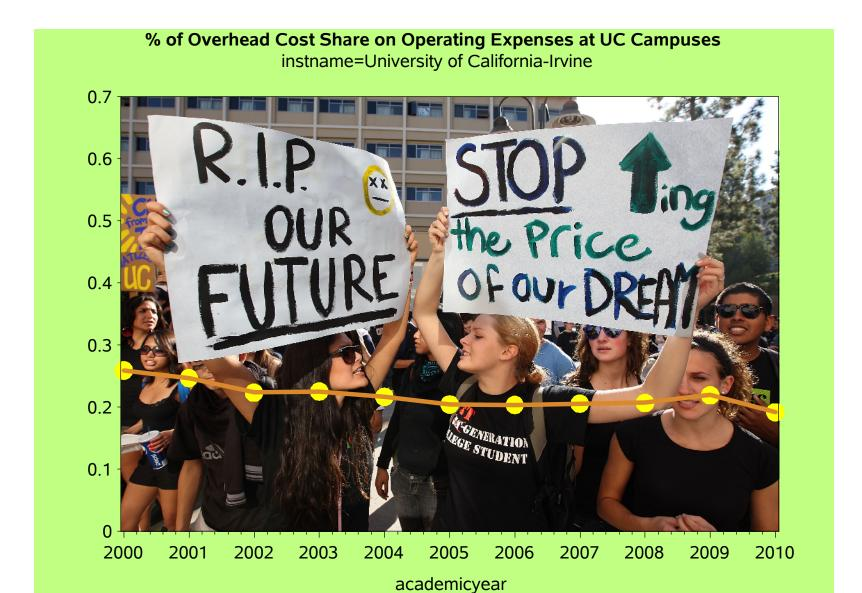
Please Do not Quote without Written Consent from the Association of American Education Analytics

academicyear

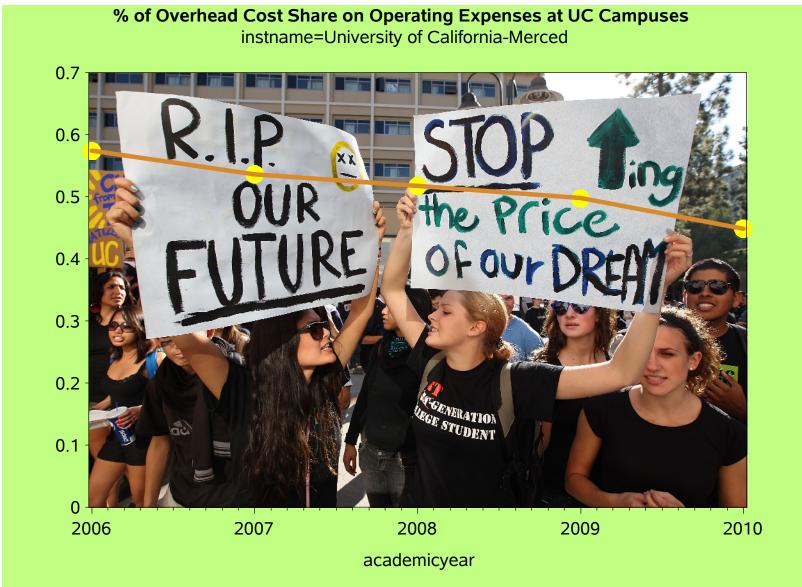


academicyear







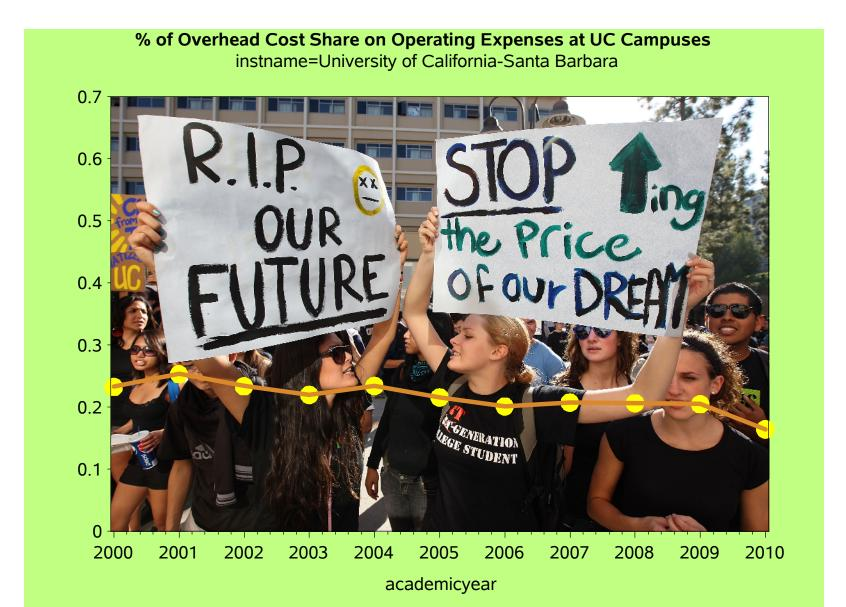




academicyear



academicyear





academicyear